



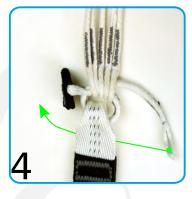
Pass the loop end of the BLINK through the suspension line loops then through the riser end



Pass the BLINK through the loop below the black tab



Pass the BLINK through the suspension lines loop a second time




Pass the BLINK through the riser a second time



Pass the BLINK through the loop bellow the black tab a second time



Pass the black tab through the loop



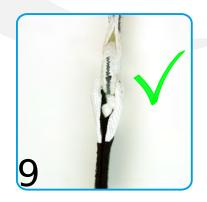
end



Make sure to slide the loop below the black tab to create a lark's head knot



Rotate the BLINK so the black tab is tucked inside of the riser loop



From the side, the black tab is secured into the riser loop



Pull suspension lines and the riser apart, strongly, to setup the BLINK

